

IT8615 AC/DC Electronic Load

IT8615 AC/DC Electronic Load

IT8615 is our latest AC/DC electronic load. At 3U height, it's very compact for the 420V/20A/1800W input capability. AC Frequency is adjustable from 45Hz to 450Hz. The unique oscilloscope display function provides insight into the voltage and current input waveform. It is equipped with measurement modes for different parameters such as inrush current, peak value, effective value, PF (power factor). Also voltage harmonics of as high as 50th order can be measured directly. All in all the IT8615 provides very comprehensive analysis of your DUT performance. The product is equipped with standard RS232, GPIB, LAN and USB communication interfaces for reliable and fast control. The eLoad is the perfect solution for testing UPS, inverters, AC power supplies and relevant AC electronic components.

Features

- Input : 50~420Vrms, 0~20Arms and 1800W
- Frequency range: 45~450Hz
- 3U Height, 1800W and 7"LCD screen
- Parallel connection/three-phase control
- Oscilloscope function supporting display of voltage and current waveform
- Be able to measure Vrms, Vpk, Vdc, Irms, Ipk, Idc, W, VA, VAR, CF, PF and FREQ
- Measures THD (V) up to 50th Harmonic
- AC electronic load: CC /CR/CP mode
- DC electronic load: CC/CR/CP/CV mode
- External 0-10V analog control input, voltage and current analog monitoring function
- OTP, OCP, OVP, UVP and OPP protection function
- RS232, GPIB, LAN and USB communication interfaces and external USB flash disk interface

Model	Voltage	Current	Power
IT8615	50-420V	0-20A	1800W



Applications

- Uninterruptible Power Supplies (UPS)
- Inverters
- Frequency Transformer
- Generator
- AC Power Source
- Electronic Components

Harmonic Measuring And Analysis Function

IT8615 provides powerful data measurement function, which can not only support measurement of conventional parameters such as Vrms, Vpk, Vdc, Irms, Ipk, Idc, W, VA, VAR, CF, PF and Freq, but also provides a unique voltage harmonic analysis function to verify the harmonic interference of the object (uninterruptible power supply, generators, etc.) to be measured over the grid. The harmonic measurement function supports analysis up to the 50th voltage harmonic.

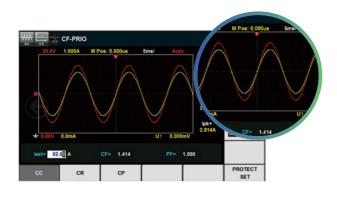


02 IT8615 AC/DC Electronic Load

Your Power Testing Solution

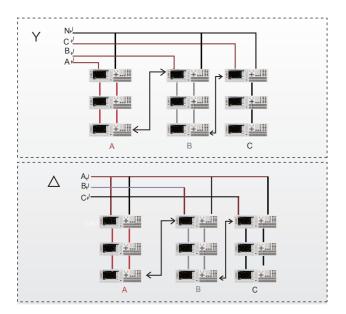
Oscilloscope Function

The most unique highlight of IT8615 lies in the oscilloscope display function, which can display the input voltage and current waveform of the DUT. Under the harmonic measurement mode, the analysis result of the percentage of different harmonics can be displayed in the bar diagram. The innovative display mode provides a powerful new user experience.



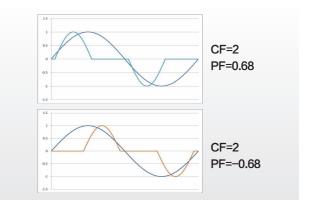
Parallel / three Phase Control

IT8615 provides parallel, 3-phase and 3-phase paranel functions for 3-phase and high-power applications. In 3-phase applications, users can make Y or △connection according to their specific requirements. IT8615 is available for AC 380V input to meet diverse test requirements.



Adjustable CF/PF Value

IT8615 has CC,CR and CP operation modes.In CC and CP operation modes,PF or CF or both are available for programming.Power factor range is 0~1 lead or lag,CF setting range is 1.414~5,besides CF and PF,IT8615 also has various settings modes for choice to realize actual current simulation.



Display Multiple Parameters Simultaneously

IT8615 provides 7inch LCD display screen, graphical interface display user interface. Give full consideration to engineers' requirements in different tests, IT8615 not only can display multiple parameters simultaneously, but also has diversified display modes for choice, such as waveform, histogram and list etc.

m F		€. S8 C	F-PRIC)								13:01 2015-05-1
2.46 ^{Urms}						0.0 [°] _w			Peak Hold			
	().(002	2 ^{Irms}					0.0) ^s va		
Umax	2.54	۷	lmax	0.003	А	Pmax	0.0	w	Freq	0.0	Hz	
Udc	1.00	۷	lpk+	0.008	А	Q	0.0	var	PF	0.389		-
Uthd	0.0		ldc	0.000	A	Temp	30.0	°C	CF	3.405		
ls	et=	0.23	A		CF=	5.000		PF	= 1.0	00 Maste	r A8	
CO	NFIG	Γ										

IT8615 AC/DC ELECTRONIC LOAD

		AC Section				
	Input voltage	50 ~ 420 Vrms, 600 V peak				
Input Parameters	Input current	0 ~ 20 Arms, 60 A peak				
	Input power	0 ~ 1800 W				
-	Frequency	45 ~ 450 Hz				
	Range	0.1 ~ 20 Arms				
CC mode	Resolution	2 mA				
	Accuracy	± (0.1 % + 0.2 % FS)				
CR mode *1	Range	3 Ω ~ 2.5 ΚΩ				
	Resolution	16 bit				
-	Accuracy	0.2 % + 0.01 S				
	Range	1800 W				
CP mode	Resolution	0.4 W				
	Accuracy	0.5 % + 0.5 % FS				
Creat Factor(CF)	Range	1.414 ~ 5.0				
Crest Factor(CF) (CP,CC mode)	Resolution	0.005				
	Accuracy	(0.5% / Irms) + 1 % F.S.				
	Range	0 ~ 1 lead or lag				
Power Factor(PF)	Resolution	0.001				
		DC Section				
Rating value	Input voltage	10 ~ 600 V				
	Input current	0.1 ~ 20 A				
	Input power	0 ~ 1800 W				
Working mode	CC, CV, CP, CR					
Short circuit simulation	The max power point or max current in CC mode					
		Meter				
	Range	0 ~ 60 A				
Current	Resolution	1 mA				
	Accuracy	0.1 % + 0.2 % FS + 0.1 % * CF ^ 2 * KHZ				
	Range	0 ~ 600 V				
Voltage	Resolution	10 mV				
	Accuracy	0.1 % + 0.1 % FS				
		Meter(continue)				
Others	S (VA), Q (VAR), P (W), Ip+, Ip-, Freq, THDv, CF, PF, R, FFT					
		Other				
Vmonitor	± 600 V / ± 10V (Isolate	± 600 V / ± 10V (Isolated)				
Imonitor	± 60 A / ± 10 V (Isolated)					
Protection	OCP: 21 Arms, OVP: 430 Vrms, OPP: 1900 W, OTP: 85 C					
Remote Interface	GPIB, USB, LAN					
Dimension(H*W*D)	482.5 mm x 133mm x 600.6mm					
Weight	25 Kg					
	Voltage	100 ~ 240 V AC				
Power Supply	Frequency	47 ~ 63 Hz				
	Operation Current	< 2.5 A (110V), < 1.25 A (220 V)				

*1.Input Voltage/Current ≥ 10 % FS

*2.Resistance Readback Range: (1 / (1/R + (1/R) * 0.01 % + 0.08), 1 / (1 / R - (1 / R) * 0.01 % - 0.08))

*3.Rising/Falling Slope: Between 0 and maximum current,R/F slope is 10 % ~ 90 % Current rising slope.