

Unmounted Single-Color LED, 545 nm



Description

The LED545L emits light with a spectral output centered at 545 nm. This LED is encased in a TO-18 package with a glass lens.

Specifications

Specification	Value		
Color	Green		
Nominal Wavelength	545 nm		
LED Type	TO-18 Glass Lens		
Maximum Current ^a	50 mA		
Test Current ^a	20 mA		
Pulsed Current ^{a,b}	100 mA		
Reverse Voltage ^{a,b}	5 V		
Full Viewing Angle ^{a,c}	24°		
Typical Bandwidth (FWHM) ^{a,c}	39 nm		
Operating Temperature (Non-Condensing)	-40 to 100 °C		
Storage Temperature	-40 to 100 °C		
Emitter Size	350 μm x 350 μm		

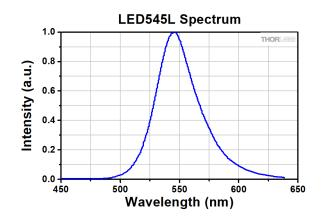
	Symbol	Min	Typical	Max
Peak Wavelength ^{a,c}	λ_{p}	535 nm	-	555 nm
LED Power Output ^{a,c}	P _{out}	-	2.4 mW	-
LED Power Output (pulsed) ^{a,b,d}	P _{out}	-	8.7 mW	-
Forward Voltage ^{a,c}	V_{F}	-	3.4 V	3.8 V
Rise Time ^{a,c}	t _r	-	15 ns	-
Fall Time ^{a,c}	t _f	-	30 ns	-

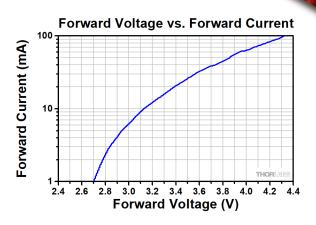
- a. Measured at 25°C
- b. Pulsed Current Condition: Duty Cycle = 1 % and Pulse Width = 10 μ s
- c. When Driven with the Test Current
- d. When Driven with the Pulsed Current

Soldering Specifications				
Soldering Temperature	T _{SOL}	250 °C (within 5 sec, 3 mm from LED)		

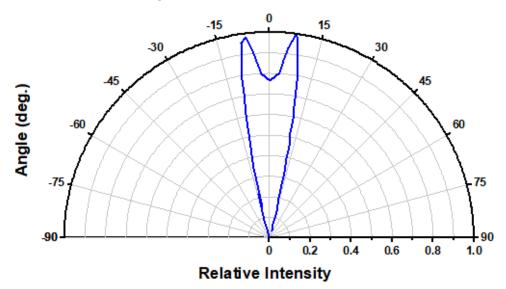


Typical Performance Plot

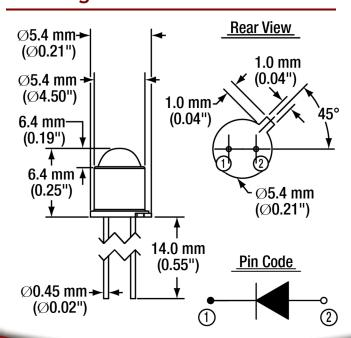




Spatial Radiation Distribution



Drawings





Precautions and Warranty Information

These products are ESD (electro static discharge) sensitive and as a result the warranty is only valid for one year for unopened products in accordance with and subject to the terms and conditions set forth in Thorlabs' General Terms and Conditions of Sale which can be found at https://www.thorlabs.com/Images/PDF/LG-PO-001_Thorlabs_terms_and_%20agreements.pdf. Warranty is void after product packaging is opened. In order to ensure the proper functioning of an LED care must be given to maintain the highest standards of compliance to the maximum electrical specifications when handling such devices. The LEDs are particularly sensitive to any voltage that exceeds the absolute maximum ratings of the product. Any applied voltage in excess of the maximum specification will cause damage and possible complete failure to the product. The user must use handling procedures that prevent any electro static discharges or other voltage surges when handling or using these devices.

During operation, the LED emits high intensity ultraviolet (UV) light, which is harmful to skin and eyes. UV light is hazardous to skin and may cause cancer. Avoid exposure to UV light when LED is operational. Precautions must be taken to avoid looking directly at the UV light without the use of UV light protective glasses. Do not look directly at the front of the LED or at the LED's lens when LED is operational. Safety of the assembled end product is the sole responsibility of the assembler of the system. Keep out of reach of children.

Thorlabs, Inc. Life Support and Military Use Application Policy is stated below:

THORLABS' PRODUCTS ARE NOT AUTHORIZED FOR USE AS CRITICAL COMPONENTS IN LIFE SUPPORT DEVICES OR SYSTEMS OR IN ANY MILITARY APPLICATION WITHOUT THE EXPRESS WRITTEN APPROVAL OF THE PRESIDENT OF THORLABS, INC. As used herein:

- 1. Life support devices or systems are devices or systems which, (a) are intended for surgical implant into the body, or (b) support or sustain life, and whose failure to perform, when properly used in accordance with instructions for use provided in the labeling, can be reasonably expected to result in a significant injury to the user.
- 2. A critical component is any component in a life support device or system whose failure to perform can be reasonably expected to cause the failure of the life support device or system or to affect its safety or effectiveness.
- 3. The Thorlabs products described in this document are not intended nor warranted for usage in Military Applications.



